## **DOUBLE COIN TIRE EVALUATION FORM**



# **3-AXLE TRAILERS**

Please fill out your contact information and vehicle information below:

Company Name		Date			
Address		Telephc	pne		
Email		Main Contact			
Vehicle (Make/Model)		Vehicle Number/License Plate			
TIRE INFORMATION Plea	se fill out the indicated t	ire information below:			
(1) Serial Number	Tire Size	Tire Model	Ply Rating		
(2) Serial Number	Tire Size	Tire Model	Ply Rating		

Tire Size

(3) Serial Number

(4) Serial Number

(5) Serial Number

(6) Serial Number

(7) Serial Number

(8) Serial Number

(9) Serial Number

(10) Serial Number

(11)

Serial Number

(12) Serial Number

Tire Model

**Ply Rating** 

Ply Rating

**Ply Rating** 

**Ply Rating** 

**Ply Rating** 

Ply Rating

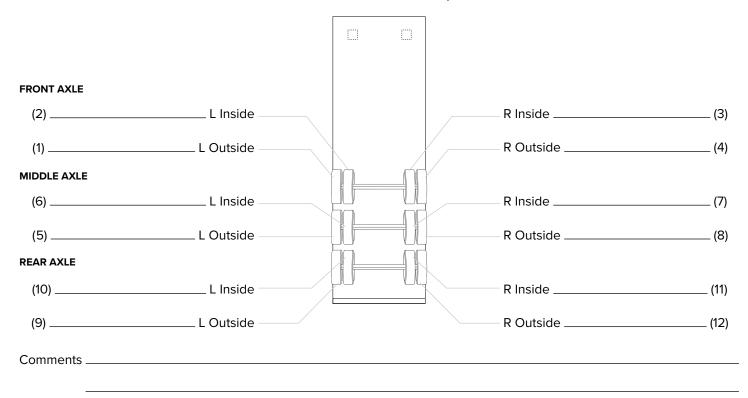
**Ply Rating** 

**Ply Rating** 

**Ply Rating** 

Ply Rating

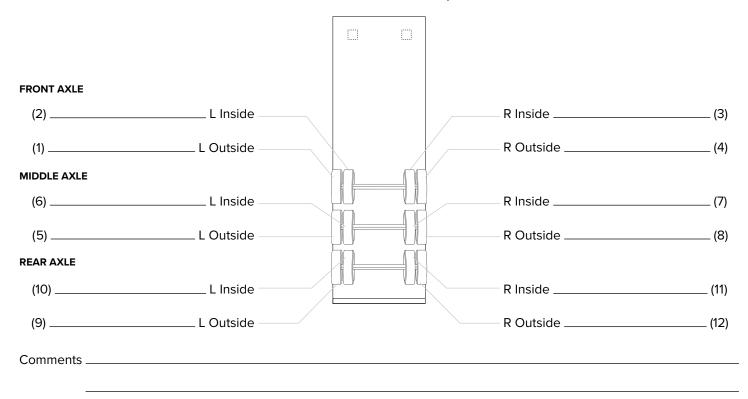
**TIRE AIR PRESSURE** Please fill out the indicated tire air pressure information below:



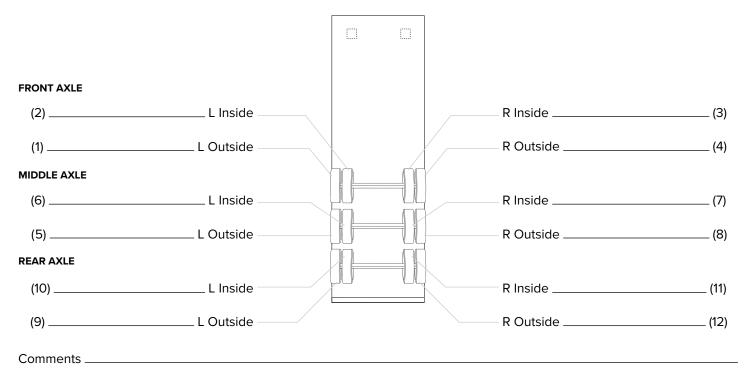
### **TREAD DEPTHS** Please fill out the indicated tire tread depth information below:

FRONT AXLE				
(2)	L Inside		R Inside	(3)
(1)	L Outside		R Outside	(4)
MIDDLE AXLE		ńd		
(6)	L Inside		R Inside	
(5)	L Outside		R Outside	(8)
REAR AXLE				
(10)	L Inside		R Inside	(11)
(9)	L Outside —		R Outside	(12)
Comments				


**TIRE AIR PRESSURE** Please fill out the indicated tire air pressure information below:



**TREAD DEPTHS** Please fill out the indicated tire tread depth information below:



**TIRE AIR PRESSURE** Please fill out the indicated tire air pressure information below:



**TREAD DEPTHS** Please fill out the indicated tire tread depth information below:

